CLASSICO-W

Dining Arm Chair



Cushion: #53-S (seat)

#53-B (back - optional)

Material:

Wrought Iron

Dimensions:

W22.75" D25.5" H36.5"

Seat Cushion:

W20" D18" H3"

Back Cushion:

W20" D1" H17.5"

Seat Height:

18"

Arm Height:

26"

27 lbs.

Weight:

Warranty: (Retail)

Limited 20 Year Structural (frame)

Limited 5 Year Finish Limited 5 Year Cushion

Limited 2 year Component Parts

Features:

-.75" Diameter Galvanized Steel Tube Frame

-.75"x2" Embossed Carbon Steel Arms

-Galvanized Interwoven Lattice Back and Seat

with Aluminum Rivets

-UV Resistant Powder Coating

-Plush ComfortTM Waterproof Cushion Interior Wrap

-100% Solution-Dyed Acrylic Fabric -GORE® TENARA® Sewing Thread

-DuPont Delrin® Glides

COM Yardage:

Back Cushion - 1 yard Seat Cushion - 1 yard

*Based on 54" wide plain fabric w/ no repeat railroad, or centering. Contact sales@owlee.com for custom fabric quote.

FINISHES




SP21 Graphite



SP22 Sable





TG56 Shadow Grey



SP11 Rosewood



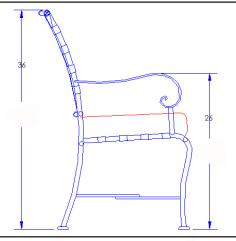
TG68 Carbon Black

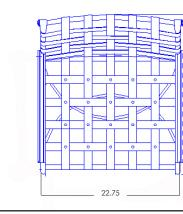


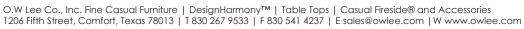
SP42 Espresso



VT25 Velvet White











25.5